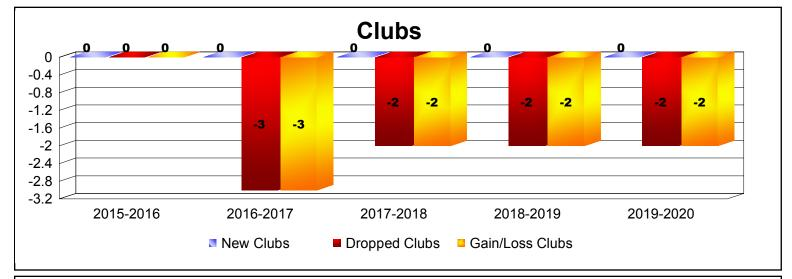
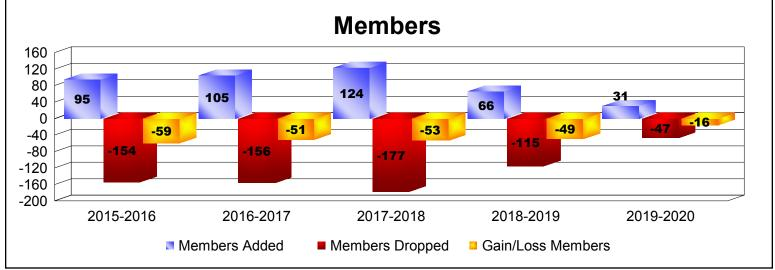
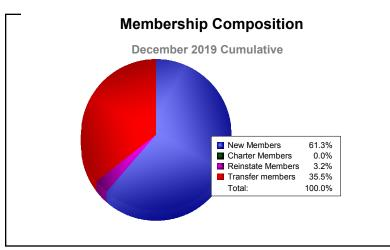
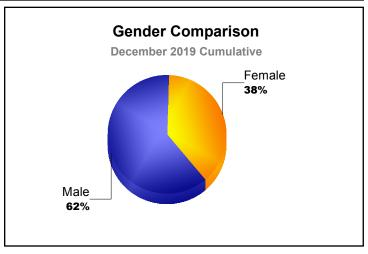
District 36 R As of December 2019 Cumulative

Year	New Clubs	Dropped Clubs	Gain/ Loss Clubs	New Members	Charter Members	Reinstate Members	Transfer Members	Total Member Added	Total Members Dropped	Gain/ Loss Members
2015-2016	0	0	0	84	3	3	5	95	-154	-59
2016-2017	0	-3	-3	89	2	6	8	105	-156	-51
2017-2018	0	-2	-2	91	3	3	27	124	-177	-53
2018-2019	0	-2	-2	57	0	3	6	66	-115	-49
2019-2020	0	-2	-2	19	0	1	11	31	-47	-16
Average	0	-2	-2	68	2	3	11	84	-130	-46









MBR0065 Page 1 of 1 1/6/2020 4:35:38AM